


Mode Shift Month Travel Trail

- This is an optional task for the pupils to complete during the school day to allow them to practice the skills they need to complete the Travel Trail whilst travelling to school.
- This could also be delivered as the main Travel Trail task if pupils are unable to travel actively to school.
- Print pages 2-6, cut them in half and hide them around your chosen school area e.g. classroom, corridor or playground.
- Pages 7 & 8 are the pupils' worksheets which they can use to cross off the pictures when they have found them. Page 8 adds the additional challenge of writing down where they found the pictures.

Further information





Post Box

Cat














Cyclist






Traffic Lights





Bus Stop











Speed Limit Sign





Someone jogging

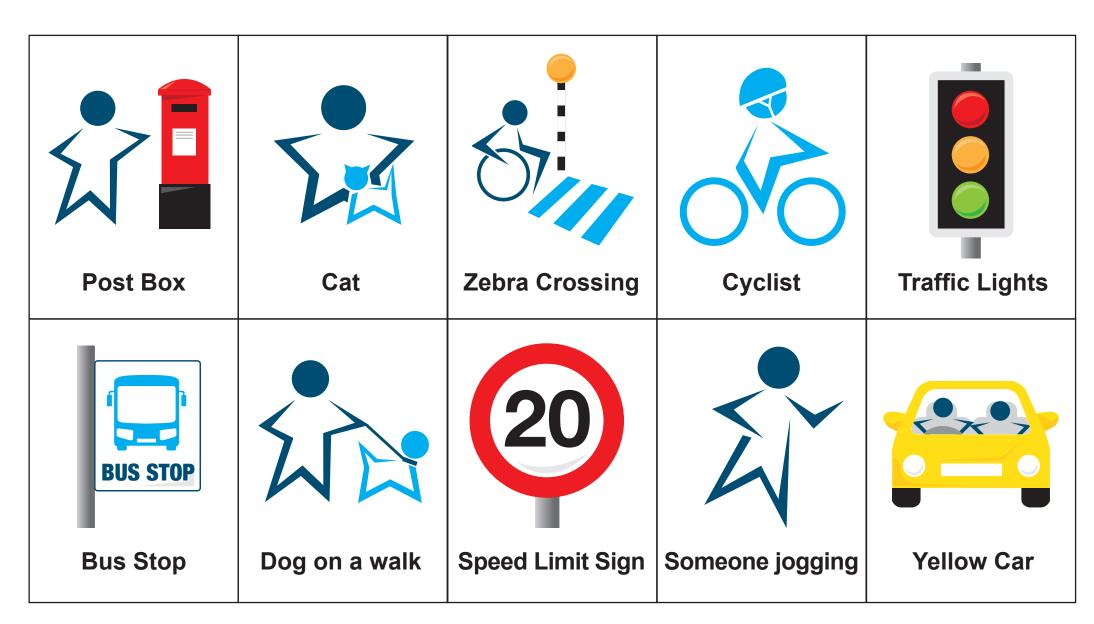




Mode Shift Month Travel Trail



Instructions: Cross off the pictures below when you have found them.



Mode Shift Month Travel Trail



Instructions: Cross off the pictures below when you have found them and then write down where you found them.



Post Box
Where did you find it?



CatWhere did you find it?



Where did you find it?



Where did you find it?





Bus StopWhere did you find it?



Dog on a walk
Where did you find it?



Speed Limit Sign
Where did you find it?



Someone jogging
Where did you find it?



Yellow Car
Where did you find it?